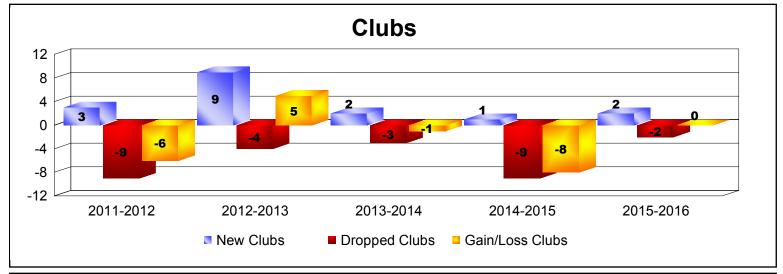
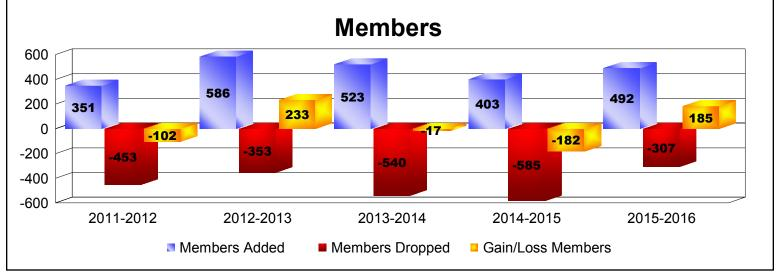
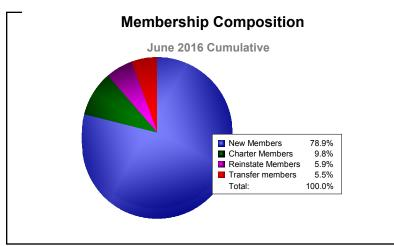
District 322 A

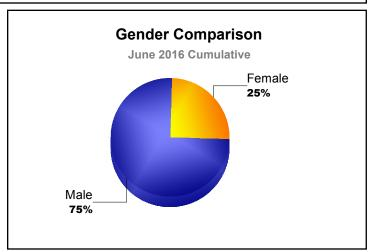
As of June 2016 Cumulative

Year	New Clubs	Dropped Clubs	Gain/ Loss Clubs	New Members	Charter Members	Reinstate Members	Transfer Members	Total Member Added	Total Members Dropped	Gain/ Loss Members
2011-2012	3	-9	-6	255	88	5	3	351	-453	-102
2012-2013	9	-4	5	338	222	21	5	586	-353	233
2013-2014	2	-3	-1	308	106	104	5	523	-540	-17
2014-2015	1	-9	-8	252	92	43	16	403	-585	-182
2015-2016	2	-2	0	388	48	29	27	492	-307	185
Average	3	-5	-2	308	111	40	11	471	-448	23









MBR0065 Page 1 of 1 9/15/2016 10:43:27AM